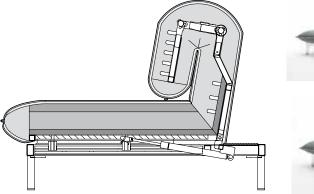




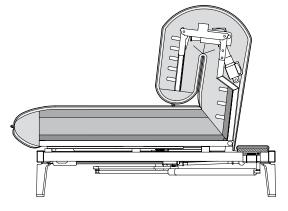


- Metal and wooden inner frame with integrated adjustment function.
- Seat and back from polyurethane foam in layers
- of varying density and hardness. Seat covered with a soft foam cover. The cover is guilted with nonwoven polyester laminated on both sides.
- Base frame in two variants and three surfaces:
- Square tubing in
- Textured paint silver
- Painted RAL 9017 (traffic black)
- Gloss-finish chrome
- Painted RAL 7022 (umbra grey)
- Diagonal leg in
- Textured paint silver
- Painted RAL 9017 (traffic black)
- Gloss-finish chrome
- Painted RAL 7022 (umbra grey)
- Seat height options 41 cm or 44 cm
- Version with electrical adjustment function: Stepless electric motor-powered adjustment







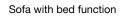


Seat heights available



Wave formation and depressions in the seat area are unavoidable, due to comfort and design reasons, even in high quality Rolf Benz upholstered furniture. All measurements are approximate.





Î

Longchair

